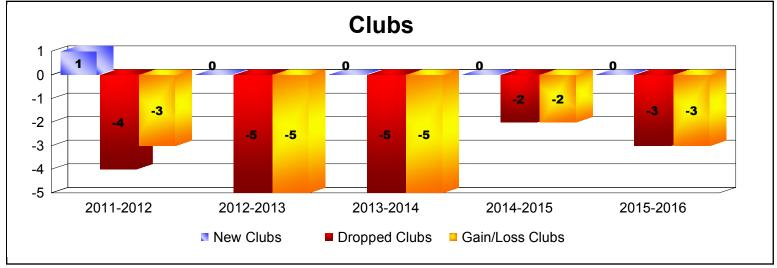
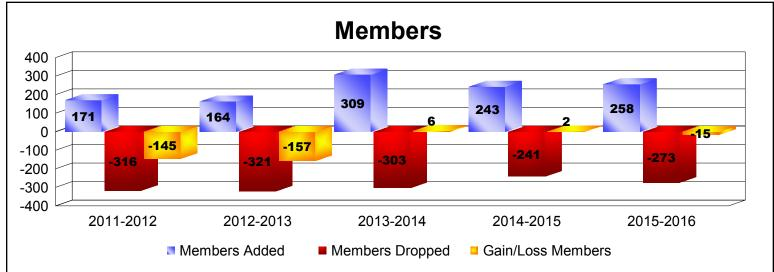
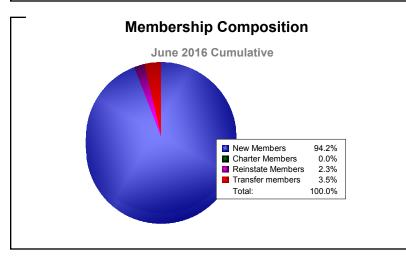
District 335 A

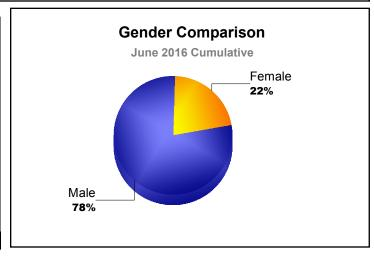
As of June 2016 Cumulative

Year	New Clubs	Dropped Clubs	Gain/ Loss Clubs	New Members	Charter Members	Reinstate Members	Transfer Members	Total Member Added	Total Members Dropped	Gain/ Loss Members
2011-2012	1	-4	-3	139	20	3	9	171	-316	-145
2012-2013	0	-5	-5	131	0	16	17	164	-321	-157
2013-2014	0	-5	-5	297	0	3	9	309	-303	6
2014-2015	0	-2	-2	236	0	3	4	243	-241	2
2015-2016	0	-3	-3	243	0	6	9	258	-273	-15
Average	0	-4	-4	209	4	6	10	229	-291	-62









MBR0065 Page 1 of 1 9/15/2016 10:43:50AM